



mcr PROSMOKE smoke curtains

PURPOSE OF SMOKE CURTAINS IN A NATURAL SMOKE EXTRACTION SYSTEM

In case of fire in a building, the most important thing is to carry out immediate evacuation and fire- fighting action. Its purpose is to eliminate smoke and fire gases that are extremely hazardous to human health, to lower the temperature in the building and to limit fire spreading. This is possible only with an efficient natural smoke extraction system.

One of the key elements of such a system are mcr PROSMOKE smoke curtains used to separate smoke zones in a building.

Depending on the installation location and type of facility, you can choose one of the following Mercor's products:

- ▶ mcr PROSMOKE CE, mcr PROSMOKE FS automatic rolling curtains
- ▶ fixed mcr PROSMOKE S textile curtains or fixed mcr PROSMOKE ST steel sheet curtains

The separated smoke zones stop the spread of smoke in passageways, staircases and stairs as well as contain the smoke in a room adjacent to the evacuation route. Proper placement of smoke curtains in a building makes it possible to direct the smoke towards other elements of the system, i.e. smoke vents.

mcr PROSMOKE SMOKE CURTAINS IN VARIOUS TYPES OF ROOMS



AUTOMATIC SMOKE CURTAINS mcr PROSMOKE CE and FS

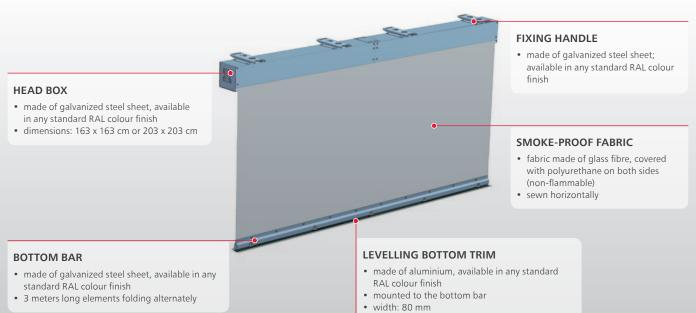
mcr PROSMOKE CE or mcr PROSMOKE FS automatic smoke curtains serve the following purposes:

- separating smoke zones under roofs and ceilings
- stopping smoke from spreading in passageways or staircases
- preventing smoke escaping from small shops at the evacuation route level
- limiting smoke from spreading in vertical evacuation routes, such as stairs or stair lifts

Automatic curtains are used mainly in buildings where aesthetic qualities are of importance, e.g. shopping malls, exhibition and trade halls. The desired effect is achieved by making the curtain blend with the ceiling in the standby position.



STRUCTURE OF mcr PROSMOKE CE/FS CURTAIN



Smoke curtains are available with side guides (made of galvanised steel, in standard RAL colours), which can be used to create a sealed connection between the smoke curtain and the building structure for further reducing the smoke leakage

Parameters of mcr PROSMOKE CE and FS curtains						
Parameter	mcr PROSMOKE CE	mcr PROSMOKE FS				
curtain descent	motor	gravity fail-safe				
maximum number of modules	10 pieces	14 pieces				
minimum module width	0.8 m	2.0 m				
curtain height range	0.5 m ÷ 6.5 m	0.5 m ÷ 6.5 m				
maximum 24V- power consumption	4 A (motor)	0.25 A (brake)				
motor voltage	24V, DC	230V, AC				
fire classification	D30, D60, DH30, DH60	D30 ÷ D180				
angle connections	yes	yes				

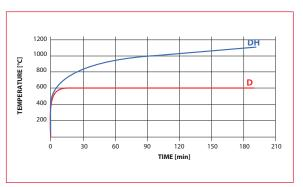
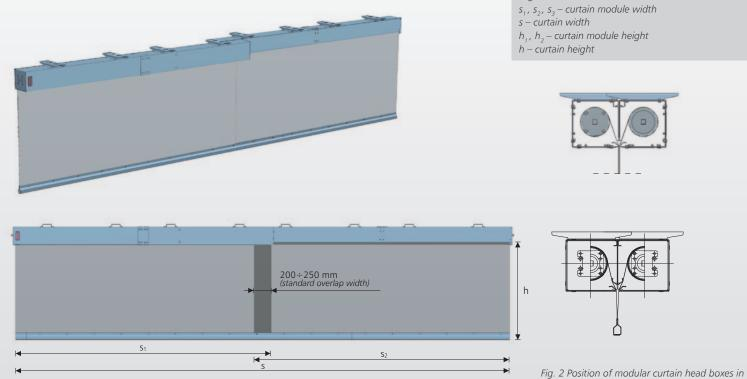


Diagram of temperature curve (D) and standard heating curve (DH)

AUTOMATIC SMOKE CURTAINS mcr PROSMOKE CE and FS

MODULAR AUTOMATIC SMOKE CURTAINS – OVERLAPPING ASSEMBLY



Legend:

horizontal position

Fig. 1 Modular smoke curtain with horizontal head boxes position

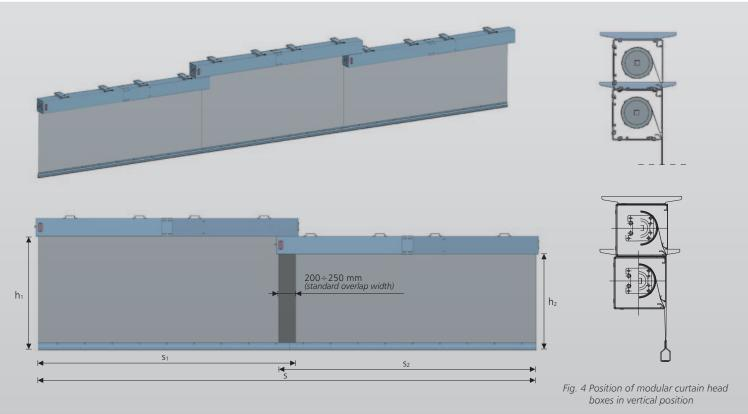


Fig. 3 Modular smoke curtain with vertical head boxes position

AUTOMATIC SMOKE CURTAINS mcr PROSMOKE CE and FS

MODULAR AUTOMATIC SMOKE CURTAINS – WITH A PERMISSIBLE GAP (AVAILABLE ON DEMAND)

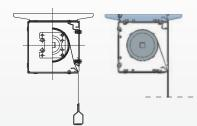


Fig. 6 Position of modular curtain head boxes in a linear system

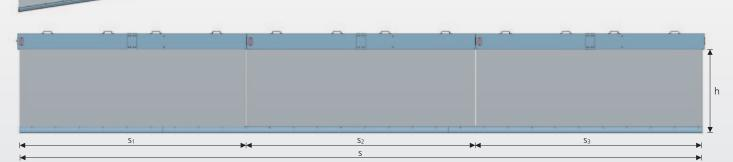
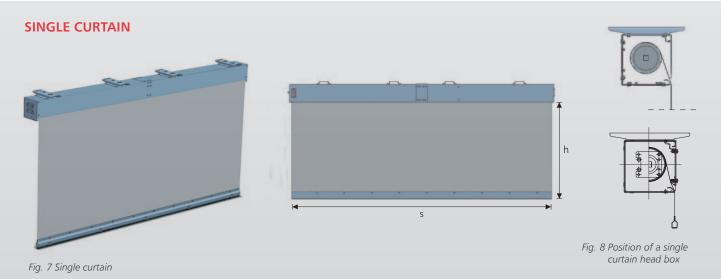



Fig. 5 Modular curtain in a linear system with a permissible gap at the curtain height of h > 2 m.


* Modular curtains in a linear system are used in case of limited installation space, where it is not possible to install modular curtains in vertical or horizontal position as presented on the previous page (available on request).



AVAILABLE OPTIONS FOR AUTOMATIC ROLLING SMOKE CURTAINS mcr PROSMOKE CE and FS







curtains with corner connection

curtains with emergency exit

aluminium levelling trim

INSTALLATION OF AUTOMATIC SMOKE CURTAINS mcr PROSMOKE CE and FS

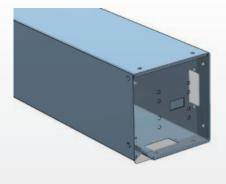
mcr PROSMOKE CE and FS automatic smoke curtains are mounted using mounts and additional mounting rods directly to elements made of reinforced concrete (ceilings, beams, lintels) or to steel elements of the load-bearing structure of the building. While designing the structure, remember to consider the weight of the smoke curtains together with additional equipment and fixing parts.

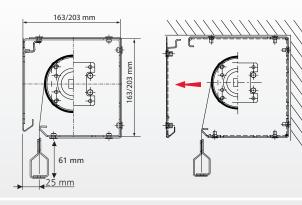
Installation of automatic smoke curtains should be carried out in accordance with the construction design. It is important not to exceed the permissible gaps specified in EN 12101-1 standard during the installation.



High temperature resistance classification					
Casing dimensions	Curtain type – classification				
163 x 163 mm	 mcr PROSMOKE FS – D30 ÷ D180 mcr PROSMOKE CE – D30, DH30 				
203 x 203 mm	 mcr PROSMOKE CE – D60, DH60 modules with emergency exit 				


IMPORTANT: In case of suspended ceilings, inspection holes for maintenance purposes should be provided at the design stage.

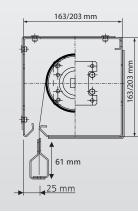


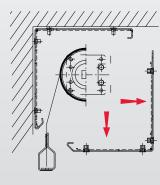


C- CASING

 the curtain unfolds 2.5 cm from the head box edge

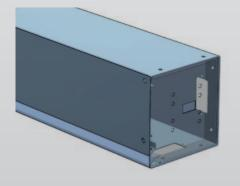


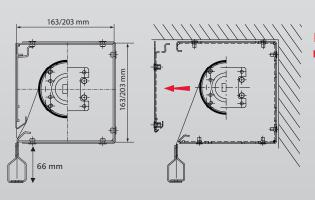




L-CASING

the curtain unfolds 2.5 cm from the head box edge, which makes it possible to install the curtain directly on the wall






K- CASING*

 the curtain unfolds directly at the head box edge

* K-casing is also available in K-T option and is designed for curtains with corner connections

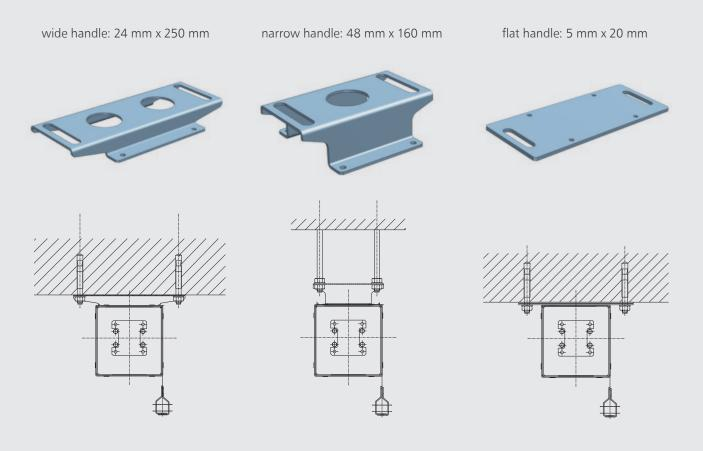
INSTALLATION OF AUTOMATIC SMOKE CURTAINS mcr PROSMOKE CE and FS

Automatic curtains can be installed under ceilings using various types of mounting mounts. By choosing the proper set of head boxes and mounts, you can install our curtains almost anywhere. Thanks to their design and the possibility to use a levelling bottom trim, curtains in standby mode can perfectly blend with the ceiling, improving the visual aspect of the installation.

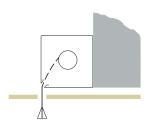


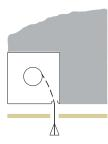
METHODS OF INSTALLATION

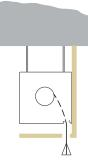
Automatic curtains are mounted to the ceiling or other load-bearing structure using handles available in the following variants:

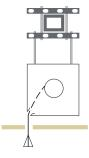


Thanks to the solutions used by Mercor, automatic mcr PROSMOKE curtains can be mounted to:









lintel

lintel and ceiling

ceiling

steel structure

ADVANTAGES OF mcr PROSMOKE SMOKE CURTAINS



Automatic curtains

aesthetic look

curtains in standby mode are invisible thanks to the levelling bottom trim available in any RAL colour finish

common bottom load

it ensures a stable position of

multi-modular curtains during

unfolding

sequential start-up

it is possible thanks to equipping the rolling curtains with additional sensors and proper configuration of the control box

corner connections

curtains can be mounted both in a straight line or at any angle

adjustment for fire protection purposes

you can choose one of two methods of descending the rolling curtains: by gravity (ES) or by means of motors (CE) We er a complex off smoke curtain so wi EN 12101-1

 automatic rollin CE (ASB1, / and FS (ASB2
 fixed textile s S (SSB
 fixed steel s ST (SSE

> reliable so any type of bui a wide range of the offer

comprehensiv and expe design, manufac and maintenance

multi-modular solutions for precise installation in curved and round lines

quick installation

curtain modules are factory pre-assembled and tested

easier installation

a wide range of mounts and slings for various installation conditions





nsure: er of certified lutions compliant th standard:

ig smoke curtains ASB3 class) 2, ASB4 class) smoke curtains class) moke curtains 3 class)

lutions for Iding thanks to of dimensions ed curtains

ve knowledge erience in ture, installation of smoke curtains installation passage can be made in both fixed textile and steel curtains **best solution** you can choose the material and mounting method of your fixed curtain

Fixed curtains

quick installation

a wide range of typical solution ensures compatibility with various structures

quick disassembly of fixed curtains in case of necessary maintenance works

colour matching steel curtains, available in any RAL colour, can match the interior of your building

joining various types of curtains together for economic, functional or fire safety purposes

low weight of fixed textile curtains

they can be used in existing structures with weaker load bearing capacity and where it is not advised to put additional load on the structure

mcr PROSMOKE S FIXED SMOKE CURTAINS



mcr PROSMOKE FIXED TEXTILE CURTAINS

mcr PROSMOKE fixed textile curtains are an indispensable part of a natural smoke extraction system, responsible for the separation of smoke zones under the ceiling. They are mainly used in large-area facilities, such as warehouses, production halls or supermarkets. In such buildings, it is important to install lightweight curtains with large dimensions and guaranteed resistance to high temperatures.

With system mounting solutions, fixed textile curtains are easy to install and their finishing ensures an aesthetic look.

LOAD-BEARING PROFILE • with L-shaped or flat bars made of galvanized or a painted steel sheet

0

 PRESS STRIP
 made of a galvanized or painted steel sheet

SMOKE-PROOF FABRIC

 material made of high grade fibre glass, coated with polyurethane on both sides

Parameters of mcr PROSMOKE S curtain					
Width	no limits				
Height (drop length)	min. 0.5 m				
	max 6.5 m				
curtain type	SSB				
resistance to high temperatures	D180, DH60				
air permeability of the curtain fabric	$\leq 9.4 \text{ m}^3/\text{m}^2/\text{h}$				

DESIGN OF mcr PROSMOKE S FIXED CURTAIN


BOTTOM BAR

• a steel profile up to 6 m long

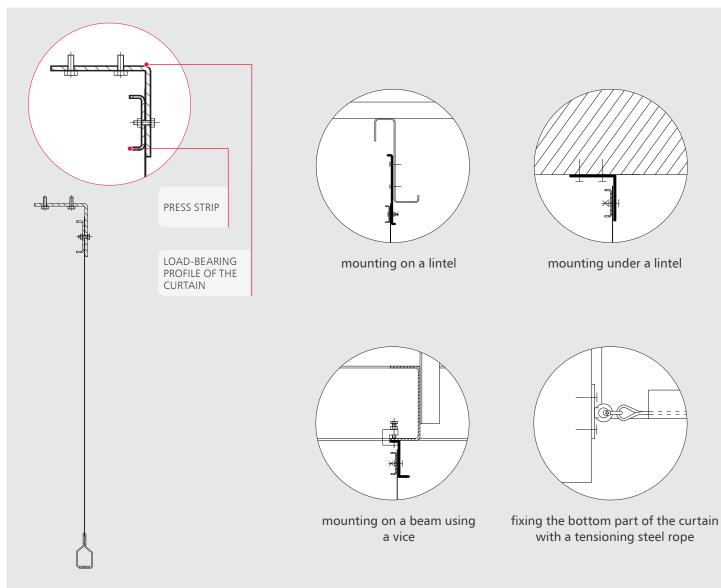
INSTALLATION OF mcr PROSMOKE S FIXED SMOKE CURTAINS

mcr PROSMOKE S fixed textile curtain is mounted to the structure of the building (lentil, ceiling, wall, steel beam) using metal connectors (anchors, rods, screws) placed on the load-bearing part of the curtain at a maximum of 1 m intervals.

Installation of fixed curtains made of smoke-proof textiles should be carried out in accordance with the construction design. The space between the ceiling and the curtain should be blinded with a separating partition made of A1-class non-flammable material (according to EN 13501 standard).



METHOD OF MOUNTING A FIXED TEXTILE CURTAIN



mcr PROSMOKE ST FIXED SMOKE CURTAINS

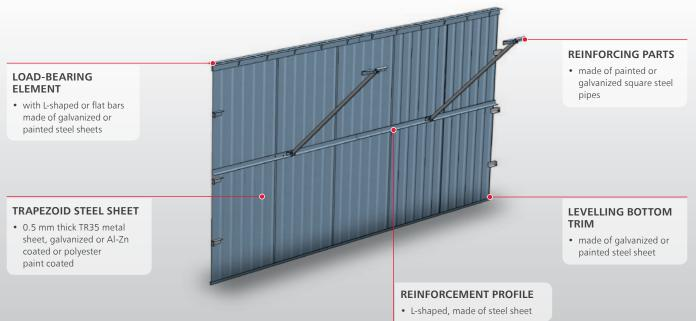


mcr PROSMOKE ST FIXED STEEL CURTAINS

mcr PROSMOKE ST fixed smoke curtains made of steel sheet are used in natural smoke extraction systems to separate smoke zones in large rooms, such as production or warehouse halls. They are perfect solutions for places where there are no limitations with regard to the permissible load on the load-bearing structure of the building.

The curtains are made of trapezoidal steel sheets that can be painted in any RAL colour, making it blend perfectly with the housing of the hall, usually made of steel sheet as well.

Steel sheet curtains have to be a certified compliant with EN 12101-1 standard in order to be used as smoke curtains.



Parameters of mcr PROSMOKE ST curtain					
Width	no limits				
Uninka	min. 0.5 m				
Height	max. 4.5 m				
curtain type	SSB				
resistance to high temperatures	DH120				
metal sheet weight	4 kg/m ²				
weight of standard elements	5 ÷ 6 kg / 1 m of curtain				
weight of reinforcing elements	2 ÷ 3 kg/1 m of curtain				

DESIGN OF mcr PROSMOKE ST CURTAIN

INSTALLATION OF mcr PROSMOKE ST FIXED SMOKE CURTAINS

mcr PROSMOKE ST fixed steel curtains are mounted under roofs (ceilings) using mounting parts placed along the upper edge of the curtain.

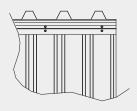
Steel curtains should be mounted to elements of the building structure (lintels, beams, girders) using proper steel connectors.

Fixed smoke curtains can be equipped with service penetrations using a steel duct with maximum dimensions of 600 mm x 300 mm. The duct is mounted to the steel curtain using angle brackets and then sealed on both sides all around.

Installation of fixed smoke curtains made of steel sheet should be carried out in accordance with the construction project and the provisions of EN 12101-1 standard.

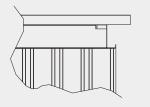


ST curtain - installation along the purlin





ST curtain - installation crosswise to the purlin





l	Γ		Γ	_(
				_{
	-	٦	Γ	-
			[
			~	



using one angle bracket

using two angle brackets

using two finned angle brackets



While mounting steel curtains with the height of h > 2.5 m, it is necessary to use additional reinforcing elements mounted to the building structure:

- > a steel angle bracket along the curtain at half of its height
- angle braces made of square steel pipe placed at 3 cm intervals




CONTROL OF mcr PROSMOKE CE SMOKE CURTAINS

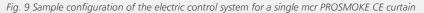
In case of alarm, the curtain is lowered:

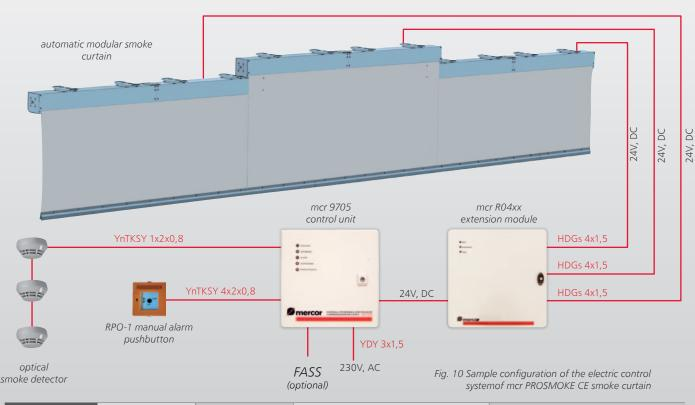
- ▶ automatically after receiving a signal from the Fire Alarm Signalling System (FASS)
- > automatically by activating optical smoke sensors (or thermal sensors) as a result of smoke or temperature increase
- manually by pushing RPO-1 alarm pushbutton

Upon receipt of a signal from the smoke curtain control unit, the motors housed in the head box unwind the curtain to the desired drop length.

mcr PROSMOKE CE curtain is retracted using motors as well, upon prior reset of the FASS alarm signal at the control unit mcr 0204 or mcr 9705 or at RPO-1 button.







control unit type	mcr 9705-5A control unit	mcr 9705-8A control unit	mcr R0424 extension module					R0448 n module
number of modules	2	2	5	4	10	8		
curtain module parameters	- max. width 3.99 m - max. height 6.5 m	- width 4 ÷ 6 m - max. height 6.5 m	- max. width 3.99 m* - max. height 6.5 m	-	- max. width 3.99 m* - max. height 6.5 m			
* nower consumption	254/** nower cons	umption 4 0 A			·			

The time of maintaining the curtain in retracted position by the control unit in the case of a mains failure is 72h.

CONTROL OF mcr PROSMOKE FS SMOKE CURTAINS

mcr PROSMOKE FS curtain remains folded during a constant supply of power from the control unit. The curtain descends under the power of gravity to the designed drop length after:

- activating an alarm signal,
- ▶ loss of 230V~ power supply and discharge of batteries in the control unit,
- ▶ opening the circuit between mcr 9705 control unit and MECU XL motor control system.

mcr PROSMOKE FS curtain is retracted by motor after prior resetting of the alarm signal at the FASS, resetting the alarm at mcr control unit or at RPO-1 pushbutton.

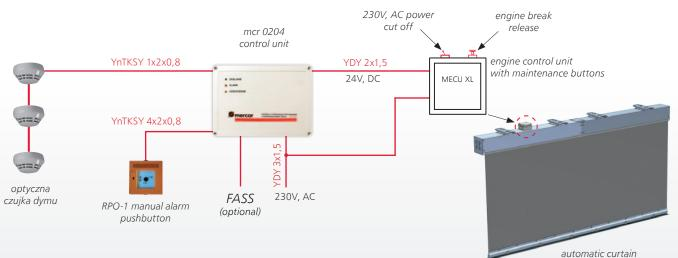


Fig. 11 Sample configuration of mcr PROSMOKE FS single curtain control system

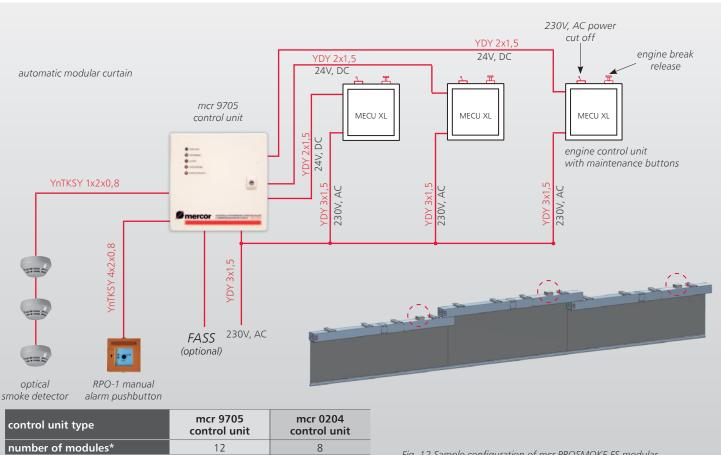


Fig.	12	2 Sample	configu	iration	of mcr	PROSN	IOKE F	S	modul	ar
		curtain	control	system	1					

* power consumption 0.25A/1 module

curtain module parameters

The time of mai	ntaining the curtain in retracted	position by the control unit in	the case of a mains failure is:
mcr 9705 unit	up to 20 h – 1 curtain	10 h – 2 curtains	6.5 h – 3 curtains, etc.
mcr 0204 unit	up to 12 h – 1 curtain	6 h – 2 curtains	4 h – 3 curtains, etc.

- max. height 6.5 m

- max. height 6.5 m

FIRE PROTECTION SYSTEMS

- smoke and heat exhaust systems
- fire ventilation systems
- fire protection of building structures

NATURAL SMOKE AND HEAT EXHAUST SYSTEMS

- comprehensive solutions for smoke and heat exhausting
- protection of escape routs against smoke
- reduction of material losses caused by fire and smoke
- supply of light and fresh air to building interiors





Mercor SA

ul. Grzegorza z Sanoka 2 80-408 Gdańsk tel. +48 58 341 42 45 fax +48 58 341 39 85 mercor@mercor.com.pl

www.mercor.com.pl